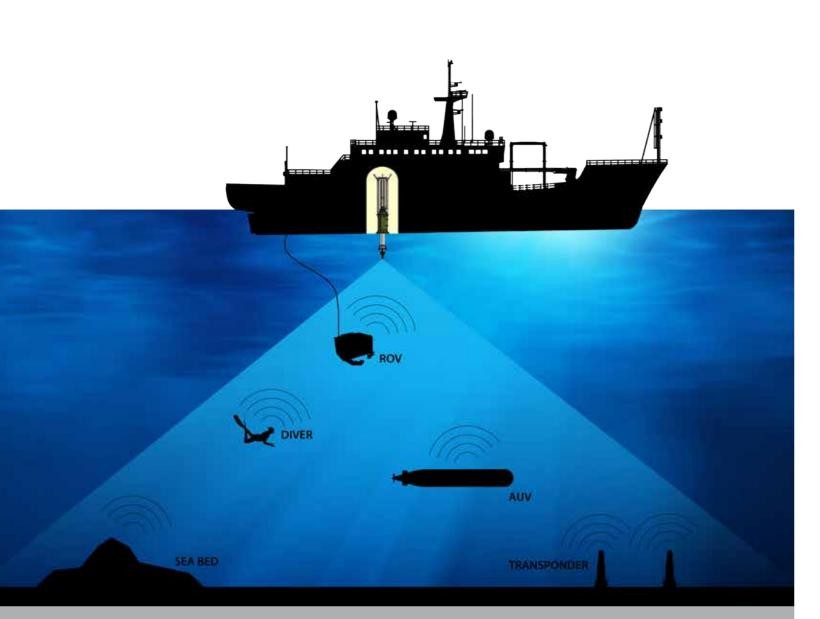


INSTRUMENT DEPLOYMENT

About Ocean Marine Systems

OMS Instrument Deployment



Ocean Marine Systems

Established in 1998, OMS specialise in the custom design and manufacture of all products in-house. We use the latest materials and manufacturing techniques to provide the finest leading-edge solutions.

Our People

OMS supply bespoke engineering solutions to award-winning customers around the world, using a network of service agents working with a dedicated in-house project manager. OMS deliver projects on time, within budget and to the highest possible standard customers have come to expect.

Our Investment

At OMS we control as many aspects of the process as we can from customer order through to delivery, from our purpose-built factory and headquarters in Christchurch, UK. To achieve this, as a company we invest in both our people and machinery. Both are key to our success and together this supports our continued growth and development.

Contents

Instrument Deployment Range Vertical Retracting Units Technical Details Swing Retracting Units Technical Details Custom Units

Customer Examples





Page 11

 Page 04
 Page 06
Page 07
 Page 08
Page 09
 Page 10





OMS Instrument Deployment

Instrument Deployment Range

Instrument deployment hoists from OMS are all designed and manufactured to order.

Whilst we do have standard models, our in-house design team can work with any new or existing structure to deliver the best possible solution. Re-fitting to an existing foundation or working within a restricted envelope is also something we are always happy to discuss.

Having supplied units all over the world, OMS is leading the field in innovative design and construction.

Control & Power Options

OMS offers a range of control options that can be loose supplied or mounted on an OMS control panel for easy installation. Our standard OEM options are: bridge panels, wing panels & control systems.



Installation

Correct installation is critical to ensure optimal performance.

Installations should consider, minimum depth of immersion, proximity of the propellers to the system, closing plate design, anode placement and more.



Standard Paint Specification

OMS vertical and swing units are supplied as standard with the following paint spec:

INBOARD PARTS:

Stainless steel, aluminium-bronze, acetal parts and fasteners will be untreated.

Aluminium parts will either be hard anodised or etch primed using an epoxy primer. A suitable gloss topcoat suitable for bilge areas will be applied.

UNDERWATER PARTS:

Stainless steel, aluminium-bronze, acetal parts and fasteners will be untreated.

Aluminium parts will either be hard anodised or etch primed and primed using an epoxy primer. DFT approximately 100 microns.

Service Network

OMS have an extensive Network of service agencies worldwide as well as supporting our products direct from factory.



Ocean Marine Systems Ltd Ocean House, Aviation Business Park, Bournemouth International Airport, Christchurch, Dorset, BH23 6NW United Kingdom

Contact us

Tel: +44 (0)1202 596630 Email: mail@oms.ltd Opening Hours: Mon - Thurs 8 am to 5 pm / Fri 8 am to 12 pm Web: oms.ltd

Warranty

OMS warrants its products in normal usage, to be free of defects in materials and workmanship of one years from the date of original purchase by the user, subject to conditions and materials.



Full warranty terms available on request.



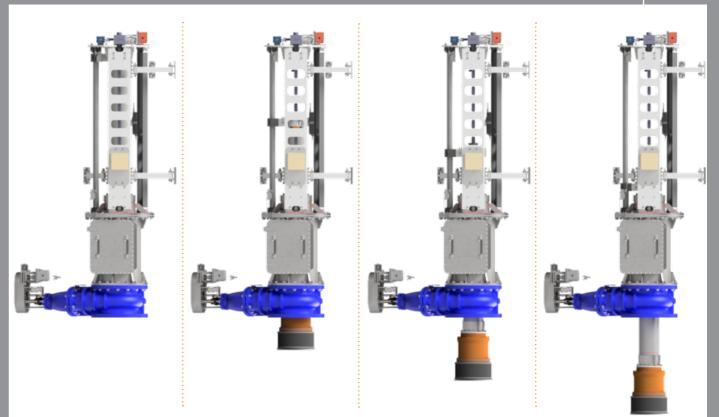


Vertical Retracting Units

OMS Instrument Deployme

Technical Details

OMS Instrument Deploymer



- 1. A permanent magnet motor is used enabling extremely compact and robust structure, high efficiency and liquid cooled with plain water or water/glycol mixture.
- 2. Fabricated base plate / bearing assemblies with hole patterns, compliant to all classifications.
- 3. Ratio gearbox driving twin trapezoidal threaded lead screws ensuring self-weight support of the unit. Raise / lower limit switches and indicators.
- 4. Rexible coupling between hub assembly and motor to reduce noise and vibration.
- 5. Factory test and inspection reports provided with all units. Whilst we do have standard models, our in-house design team can work with any new or existing structure to deliver the best possible solution.



SONAR ATTACHMENT



CONTROL SYSTEM ENCLOSURE



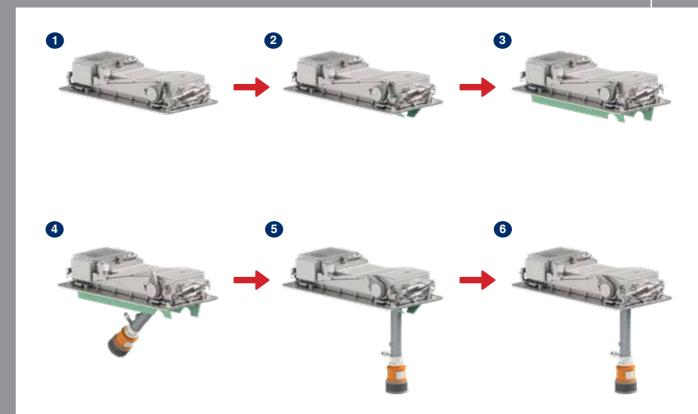
Swing Retracting Units

OMS Instrument Deployme



Technical Details

OMS Instrument Deploymer



- 1. A side mounted actuator enables extremely compact and robust structure, high efficiency and liquid cooled with plain water or water/glycol mixture.
- 2. Fabricated base plate with hole patterns, compliant to all classifications.
- 3. Main lift actuator ensures self-weight support and smooth transition of the leg. Raise / lower limit switches and indicators to enable door opening and closure.
- 4. Factory test and inspection reports provided with all units.

Whilst we do have standard models, our in-house design team can work with any new or existing structure to deliver the best possible solution.



Instrument Deployment

CONTROL SYSTEM ENCLOSURE

Custom Units

OMS Instrument Deployment



OMS strive to achieve custom solutions for all applications. Instrument deployment from OMS are all designed and manufactured to order. Whilst we do have standard models, our in-house design team can work with any new or existing structure to deliver the best possible solution. Re-fitting to an existing foundation or working within a restricted envelope is also something we are always happy to discuss.

Approved

Our builds can be delivered with class approval and to MIL Spec standards as required.


Support

We support our installations with a worldwide network of service engineers and partners

Please get in contact regarding any querys or design needs, we would be happy to help.

Customer Examples

OMS Instrument Deploymen







THRUSTERS • HYDRAULICS

An Introduction to OMS Hydraulics


OMS Hydraulics

Hydraulics Range

We offer a complete range of aluminium and stainless-steel cylinders. Engineered with intelligence and with performance in mind, these cylinders will integrate into most hydraulic systems controlling mast, sail and rigging combinations. Designed and built in the UK, these units are reliable, elegant and proven to suit both race and cruising requirements.

We have a proven track record in providing control cylinders to both production series yachts as well as the worlds largest superyacht applications.

In addition to cylinders, we can provide the associated pumps, power-packs and control systems that make a complete on board hydraulic solution. Custom system design and supply is offered by our highly experienced engineers.





13





THRUSTERS • HYDRAULICS

An Introduction to OMS Thrusters

OMS Hydraulics

Thrusters Range

OMS offers a complete range of bow and stern thrusters. Our range caters for vessels from 20-150m with power ranging from 15kw to 800kw (20 - 1000 + hp) in both electric and hydraulic variants. As well as standard fixed tunnel units we also offer vertical retracting and swing variations.

OMS also have specific designs that integrate and work as part of dynamic positioning systems and also offer emergency propulsion with our rotating units.

A range of super-lightweight retracting thrusters have been developed specifically for new generation racer / cruiser class yachts. Fully custom solutions are available for commercial or specialist applications.





Tunnel Thruster Electric



Vertical Retracting Thruster




Vertical Retracting & Rotating Thruster Electric



Swing Thruster Electric





Ocean Marine Systems Ocean House, Aviation Business Park, Bournemouth International Airport,

Bournemouth International Airport, Christchurch, Dorset, BH23 6NW United Kingdom

Contact Us:

Tel: +44 (0)1202 596630 Email: mail@oms.lto Opening Hours: Mon - Thurs 8 am to 5 pm / Fri 8 am to 12

Web: oms.ltd



ISSUE 2021.0⁻